



Sport Sway Bar Kit 22429 08-UP SCION xB

Thank you for your purchase from our new line of Scion parts.

Please call us at 877 - 4NO - ROLL if you have any questions regarding the service or installation of your Hotchkis Performance products.

Installation of Hotchkis Front Sway Bar

1F **Raising Vehicle**

Raise the front of the vehicle until the wheels are off the ground and support with jack stands. Securely block the rear wheels.

2F Remove Small Splash Shield

Remove the small splash shield and note the orientation of the sway bar.

3F **Disconnect End Links**

Remove end link nuts that attach to the sway bar and push end links aside.





4F **Remove Bushing Plates**

Remove the bolts that attach the sway bar bushing plate to the sub frame, and remove the bushings.





5F **Disconnect the Lower Ball Joint**

Remove the 2 nuts, and 1 bolt that attach the <u>passenger</u> side lower control arm to the ball joint. Do this for the Passenger side only.







6f **Disconnect the Passenger-Side Lower Control Arm**


Remove the front position lower control arm bolt, and loosen the rear position bolt. Note that the rear position bolt does not need to be removed.





7F **Remove the Stock Sway Bar**

Shift the lower control arm away from the vehicle, and shift the sway bar towards the passenger side until the drivers side of the bar falls free. You should now be able to completely remove the sway bar from the vehicle.





8F **Install Hotchkis Sway Bar in Reverse Order**

Install the new sway bar in reverse order. Make sure to grease the new bushings with the supplied silicon grease. Note the position that the new bushings must be installed in the sub frame. Do not completely tighten the lower control arm bolts until the vehicle is at ride height, and torque to 140 ft lbs. If the bolts are not properly tightened noise and damage to the bushing will occur.





9F **Double Check Hardware**

Make sure all hardware is fully tightened before driving the vehicle. You are done with the front installation. Continue to the Rear Installation.

10F **Sway Bar Stiffness**

50% Stiffer than Stock




Installation of Hotchkis Rear Sway Bar

1R **Raising Car**

Removal of the rear sway bar should be done at ride height, so the vehicle must be raised by a flat alignment style rack, or place the rear of the vehicle on ramps and securely block the front wheels.

2R Attach Sway Bar Ends to Shock Mount

Remove lower shock bolts, lift sway bar into position and re-attach lower shock bolts. Do not tighten yet.





3R **Attach Sway Bar to Torsion Beam**


Apply grease to the new bushings with the supplied grease, and install onto sway bar. Lift the sway bar into position, and install the V-bolt along with the bottom support plate. Make sure the bar and bushings are centered and as far outboard as possible, now you can first tighten the bushing brackets, and then tighten the lower shock bolts. When tightening the shock bolts, apply a generous amount of thread locking compound on the bolt.















4R **Double Check Hardware**

Make sure all hardware is fully tightened before driving the vehicle. You are done with the installation. The vehicle does not require an alignment after this installation.



5R **Stiffness Adjustment**

The rear stabilizer bar is an add-on part and gives you an additional 200 lbs/in of spring rate in the rear suspension.



All information contained herein is subject to change without notice. BUYER'S ACCEPTANCE OF DELIVERY OF THE PRODUCT CONSTITUTES BUYER'S ACCEPTANCE OF THE TERMS HEREIN. ANY ADDITIONAL OR DIFFERENT TERMS PROPSOED BY THE BUYER ARE HEREBY REJECTED IN THEIR ENTIRETY UNLESS EXPRESSLY AGREED TO IN WRITING BY SELLER'S AUTHORIZED AGENT.

TERMS

Prepaid, Visa, MasterCard. Net 30 days from invoice date terms are available after credit approval. Accounts with invoices past due will be placed on "Credit Hold". A finance charge of 1.5% per month will also be applied to all past due invoices, not to exceed the maximum charge permitted by law. Accounts are considered paid in full upon Hotchkis Performance Inc.'s receipt of the full invoice amount plus collection fees and expenses incurred, if any. NSF checks stop payment checks, chargebacks on credit cards, etc. are charged a minimum of \$35 fee. No deduction or credit may be taken for any reason unless a credit memo has been issued by Hotchkis Performance Inc. Any unauthorized deduction will automatically put the account on credit hold. Other product special orders require a 50% down payment and are also non-cancelable and non-returnable.

DROP SHIPMENTS & REFUSED PACKAGES

Drop shipments are charged a \$30 service charge. A 20% restocking fee and all shipping costs are charged to the ordering party if a package is refused. No international drop shipments.

RETURNS

All returns are subject to prior authorization from Hotchkis Performance Inc. Once authorized, a Return Merchandise Authorization (R.M.A) will be issued. All authorized returns must have the R.M.A number on all cartons and shipping documents. Returned product must be shipped prepaid – collect shipments will be refused. Modified or used products are not eligible for return. Returns MUST be made within 90 days of invoice date and are subject to a 20% restocking fee. No returns are accepted after 90 days. Freight charges are not refundable unless the merchandise is defective as determined by Hotchkis Performance Inc. Special orders are not returnable.

DAMAGED SHIPMENTS / SHORTAGES

All Hotchkis Performance Inc.'s shipments are F.O.B. our factory. Title passes from Hotchkis Performance Inc. to the purchaser at the time is shipment initiated. Claims for Carton shortages and damages must be made against the carrier at the time of delivery. To expedite processing of claims against the carrier, the customer must note damages on the bill of lading at the time of the delivery, and promptly request an inspection by the carrier or its claims agent. If a shortage is found within the shipment, it must be reported to Hotchkis Performance Inc. in writing within five (5) business days of receipt of shipment. Claims need to include the following information order number, invoice number, date of invoice, date of shipment, part number, description and carton count.

PRODUCT SUBSTITUTION / OTHER

Hotchkis Performance Inc. reserves the right to substitute equal or better materials or products at its discretion. Hotchkis Performance Inc. reserves the right to change specifications and other information included in this catalog without notice. All information, data and dimension tables in this catalog have been carefully compiled and thoroughly checked. However, no responsibility for errors or omissions can be assumed. Some parts may not be legal for sale or use in certain states, including California, on certain pollution-controlled motor vehicles. It is the purchaser's responsibility to determine if any parts they purchase are suitable for their particular locale and use.

WARRANTY / DISCLAIMER

Hotchkis Performance Inc. warrants that the products will be free from defect in material and workmanship for three years from date of sale to the original purchaser. Hotchkis Performance Inc. makes no other warranty of any kind, express or implied. Hotchkis Performance Inc. shall have no obligation under the forgoing warranty where the defect is the result of improper or abnormal use, user's negligence, vehicle accident, improper or incorrect installation or maintenance, nor when the product has been repaired or altered in any way. Hotchkis Performance Inc.'s liability in the case of defective products subject to the forgoing warranty shall be limited solely to the repair or replacement, at Hotchkis Performance Inc.'s option, of the defective products. Hotchkis Performance Inc. will be the sole judge of the validity of warranty claims.

Consequential or incidental damages are not recoverable under this warranty. Some states do not allow the exclusion or limitation of incidental or consequential damages, so the above limitation or exclusion may not apply to you. This warranty gives you specific legal rights, and you may also have other rights which vary from state to state.

In order to be eligible for service under this warranty, the defective part(s) must be returned to Hotchkis Performance Inc. by the original purchaser together with the R.M.A number issued from Hotchkis Performance Inc. and a copy of the receipt showing purchase within past 3 years. Tag each item with the part number and the specific explanation of defect. We will inspect the part and determine: a) if it is eligible for repair or replacement; and, b) if so, whether to repair or replace it. All returns must be shipped prepaid to:

Hotchkis Performance Inc. RMA #_____ 118 Infield Court Mooresville, NC 28117

Hotchkis Performance Inc. will return all products covered under warranty to you by ground freight at Hotchkis Performance Inc.'s expense. Any expedited freight is the responsibility of the customer.

THE BUYER UNDERSTANDS AND EXPRESSLY RECOGNIZES that ALL parts and services sold by Hotchkis Performance Inc. are exposed to many and varied conditions due to the manner in which they are installed and used. BUYER ACKNOWLDEGES that HOTCHKIS PERFORMANCE INC. does not have full knowledge of the intended use of goods, and BUYER WILL DEFEND AND INDEMNIFY HOTCHKIS PERFORMANCE INC. upon demand against all claims, actions, liability, loss and expense (including investigating expense and attorney fees incurred in litigation or because of threatened litigation) for any loss, damage or injury, either to a person or to property, resulting from the direct or indirect use of any Hotchkis Performance Inc. products or inability by the buyer to determine proper use or application of Hotchkis Performance Inc. products. With the exception of the limited liability warranty set forth above. Hotchkis Performance Inc. SHALL NOT BE LIABLE FOR ANY CLAIMS, DEMANDS, INJURIES, DAMAGES, ACTIONS, OR CAUSES OF ACTION WHATSOEVER TO BUYER ARISING OUT OF OR CONNECTED WITH THE USE OF ANY HOTCHKIS PERFORMANCE INC. PRODUCTS

MOTORSPORTS AND SIMILAR ACTIVITES ARE DANGEROUS; AS SUCH, NO WARRNTY OR REPRESENATION IS MADE AS TO THE PRODUCT'S ABILTY TO PROTECT THE USER FROM INJURY OR DEATH. THE USER ASSUMES THAT RISK