

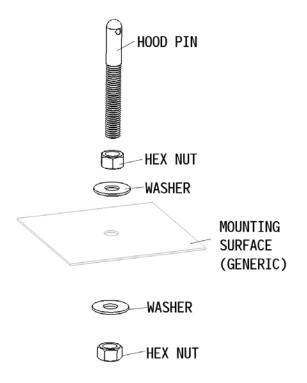


Thank you for your purchase from our new line of Hotchkis parts. Please call us at 877 - 4NO - ROLL if you have any questions regarding the service or installation of your Hotchkis Performance products.

Special Note: This is a universal hood pin kit, which is designed to hold and secure your front hood. It is universal and is not specifically designed for any particular vehicle make or model. It is up to the installer as to how and where the hood pin is mounted. Please mock up and measure to make sure your vehicle's hood and engine bay can accept this kit. Do not drill any holes until you find a proper location for the hood pin. The instructions given below is a generic guide showing how to install the hood pins on a car that did not have hood pins prior.

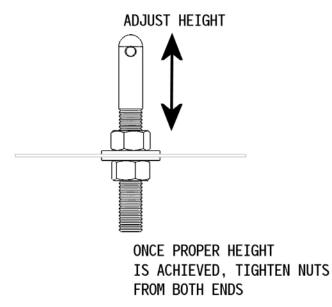
### 1) Mount the Hood Pin

There are 2 mounting points to worry about when installing hood pins. One is the mounting point for the hood pin itself inside the engine bay. The other is the mounting point for the hood base on the top side of the hood. The hood pin mounting point usually dictates where everything needs to be located because you'll need to find a flat mounting surface in the front area of the engine bay (e.g. radiator brace). The mounting surface shown in the diagram is a generic square for instructional purposes.



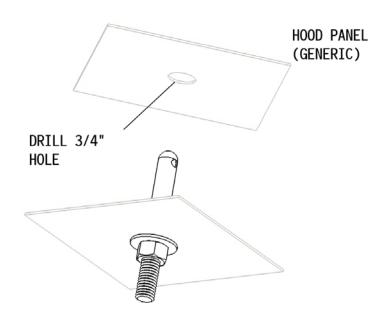


Drill a  $\frac{1}{2}$ " - 5/8" hole in the mounting surface. Insert and assemble the pin and hardware as shown in the diagram. The pin height can be adjusted to accommodate different applications.



#### 2) Make a hole in the Hood

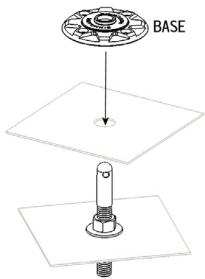
We now need to make a hole in the hood for the pin to protrude through. There are several ways of determining where the needs to be using the already mounted hood pin. One suggestion is to apply grease on the tip of the hood pin and close the hood slowly until the pin top touches the hood surface. The grease left on the hood is where you will need to drill your hole. Use a <sup>3</sup>/<sub>4</sub>" drill bit. Slowly close the hood to confirm that the hood pin is centered with your hole.





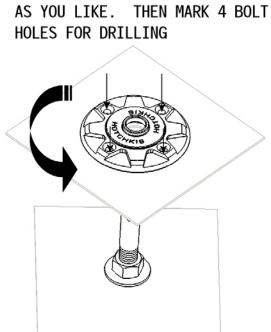
#### Mount the Hood Base 3)

Next, position the hood base on top of the hood and center it with the 3/4" hole you just made.



POSITION BASE ON TOP OF THE HOOD. CENTER THE BASE WITH THE HOLE.

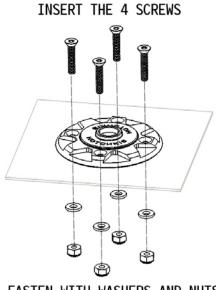
Once you've positioned the base the way you like it, mark and drill the 4 mounting holes in the hood using a 1/4" drill bit.



**ROTATE & POSITION THE BASE** 

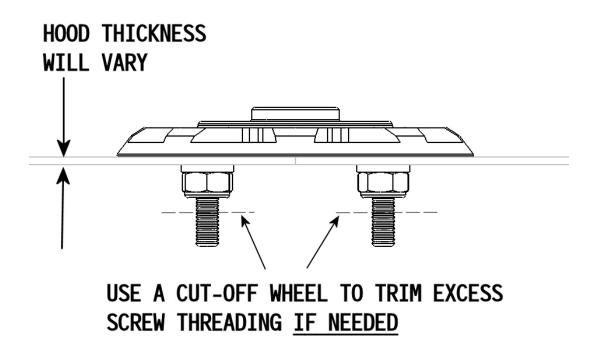


With the holes drilled out you are ready to mount the hood bases onto the hood. We provide you with stainless steel countersunk screws, washers and nylock nuts.

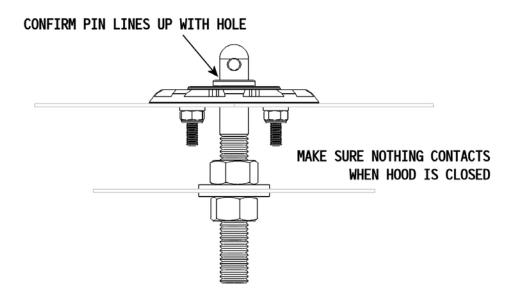


FASTEN WITH WASHERS AND NUTS

Lower the hood slowly and confirm that the hood pin lines up with the center hole of the base. Due to varying thicknesses of hoods, there may be excess screw threads protruding through the bottom of the hood. If there is a clearance issue when the hood is closed, you may cut the excess screw threads with a cut-off wheel.

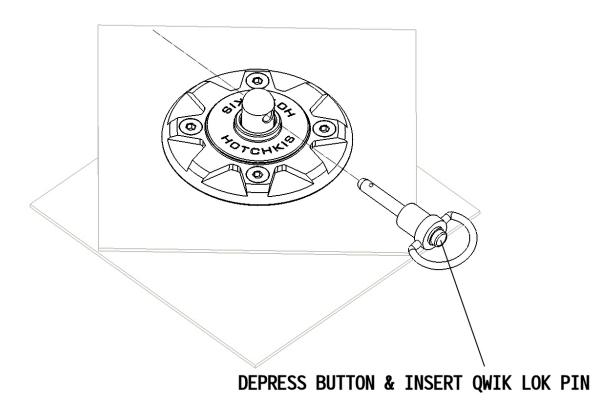






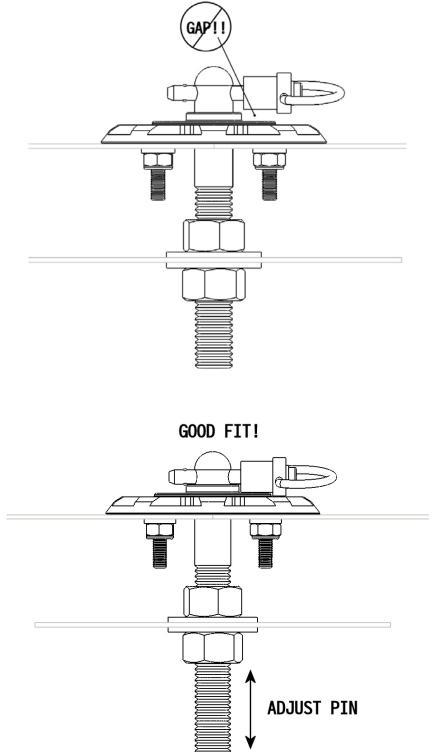
4) Readjusting the Pin Height

Close the hood slowly and check the hood pin height. Attempt to insert the Qwik Lok clip into the hood pin. If the clip hole is too low, undo the pin nuts and raise the hood pin.






If the Qwik Lok clip does not sit snugly onto the hood base when the hood is closed and shows a gap, then you will have to loosen the pin nuts and lower the pin.



That's it! You are now finished with your Hotchkis Hood Pin Installation.









## Hotchkis Performance LLC Return Policy & Limited Warranty

Effective December 1, 2010 all Hotchkis products must be registered to qualify for warranty at <u>www.hotchkis.net</u> or via the mail-in warranty card, included with the product, within 30 days of the original purchase date.

#### **IMPORTANT:** This warranty supersedes all other warranties included with this product.

#### **Return Policy**

We want you to be completely satisfied with your Hotchkis Performance product. For products, presenting signs of shipping damage please contact the freight carrier immediately. All our products are guaranteed to be free from manufacturer's defects. If your order arrives with a manufacture defect, please contact our Customer Service Department at (562) 907-7757. You will be assigned a Returned Goods Authorization Number (RGA). The package you return must show the RGA on the outside of the package, include the original invoice and be shipped prepaid to our facility. The product has to be unused and in its original packaging materials. Exchanges or refunds made after 30 days will be subject to a 20% restocking charge. If you purchased your Hotchkis Performance product from an authorized dealer, you are still covered by this return policy. All returns however, should be made to your dealer, not to Hotchkis Performance directly.

#### **Limited Warranty**

Hotchkis Performance offers a Limited Warranty against defects in materials and workmanship for the term of 36 months (3 years) from the date of purchase of this product. This Warranty only applies to the original retail purchaser who retains ownership of the vehicle on which the product was originally installed. If the product is determined to be defective, Hotchkis Performance will repair, replace or refund the purchase price of the defective product at Hotchkis Performance's sole discretion, which shall fully satisfy and discharge any and all warranty claims. Any repaired or replaced product will be returned to the sender excluding the cost of freight. <u>Products must be registered to qualify for warranty at www.hotchkis.net or via the mail-in warranty card, included with the product, within 30 days of the original purchase date.</u>

#### **Exclusions from Warranty**

Items offered but not manufactured by Hotchkis Performance are warranted according to the manufacturer's terms and are not covered by this limited warranty. Hotchkis Performance shall not be responsible for any labor, removal, installation, re-installation or maintenance costs. This warranty does not cover the cosmetic finish or plating of any product or any normal wear and tear to any product including, but not limited to bushings, brackets, end-links, hardware, steering components, shocks or springs. In addition, this warranty does not apply to any products that have been:

- Improperly installed or installed by someone other than a qualified, licensed auto mechanic experienced in the installation and removal of suspension products;
- Improperly serviced, misused, or modified, altered or subjected to abuse, negligence, accident or collision;
- Installed in any vehicle that has been modified;
- Installed on any vehicle that has carried loads in excess of automobile manufacturer suggested weight limits; or
- Installed on any vehicle that has been subject to abnormal or excessive use, including rallying, racing, or racing-type activities or off-road use.

#### Limitation of Warranty

This limited warranty is the entire and only warranty for the products and may not be modified or supplemented by any other person or company in any form. Any description of the products, by anyone, is for the sole purpose of identifying them and is not part of the basis of the bargain, and does not constitute a warranty that the products will conform to that description. The statements of any salesperson do not constitute part of this limited warranty and cannot be relied upon as a warranty.

THERE ARE NO WARRANTIES, EXPRESSED OR IMPLIED, INCLUDING ANY IMPLIED WARRANTIES OF MERCHANTABILITY OR FITNESS FOR A PARTICULAR PURPOSE, WHICH EXTEND BEYOND THE DESCRIPTION ON THE FACE HEREOF. ANY IMPLIED WARRANTIES ARE DISCLAIMED TO THE FULLEST EXTENT PERMITTED BY LAW. THIS WARRANTY DOES NOT COVER CONSEQUENTIAL DAMAGES, LOSS OF TIME OR REVENUES, INCONVENIENCE, LOSS OF USE OF THE VEHICLE,



DAMAGE TO THE VEHICLE OR COMPONENTS OF THE VEHICLE, ANY OTHER TYPE OF CONSEQUENTIAL DAMAGES, OR OTHER INCIDENTAL OR INDIRECT DAMAGES. HOTCHKIS' MAXIMUM LIABILITY UNDER THIS WARRANTY SHALL IN NO EVENT EXCEED THE PURCHASE PRICE OF THE PRODUCT. Some states do not allow limitations on how long an implied warranty lasts or the exclusion or limitation of incidental or consequential damages and in such states the above limitations or exclusions may not apply. This limited warranty gives the purchaser specific legal rights and the purchaser may have other rights that may vary from state to state.

#### **Technical Information**

Hotchkis Performance makes every effort to ensure that you are provided with the most accurate and up-to-date technical information. However, all technical information is approximate and may vary upon application. Additional suspension components may be needed in some applications, depending upon the make, model, engine and chassis of the vehicle. Hotchkis Performance is not responsible for any consequences resulting from manufacturer's technical mid-year changes. Hotchkis Performance products should only be installed by a qualified, licensed auto mechanic experienced in the installation of such products.

#### Warranty Claim Procedure:

The answer to ALL the following questions should be YES before making a warranty claim:

- Did you register the product at <u>www.hotchkis.net</u> or via the mail-in warranty card within 30 days of purchase?
- Is the product appropriate to your application?
- Did you carefully and thoroughly read the instructions provided along with the product?
- Do you have the original invoice or sales receipt?
- Is the return date within 36 months from the purchase date?
- Are you the original purchaser?
- Was the product properly installed by a qualified, licensed auto mechanic?
- Has the product been installed on the original vehicle on which it was installed at all times?
- Is the product unmodified and clean?
- Is the reason for return a legitimate product defect?

If the answer to all these questions is YES, please contact our Customer Service Department at (562) 907-7757. You will be given a Returned Goods Authorization Number (RGA) valid for 60 days. You will also be asked to ship the product prepaid to our facility. All shipments MUST be (i) prepaid, (ii) include the original invoice or sales receipt, (iii) show the RGA on the outside of the package and (iv) include your name, address, make and model of the vehicle, and a brief description of the claimed defect, including the circumstances under which the defect occurred. If the warranty claim is deemed valid then Hotchkis will estimate shipping costs to return the repaired or replacement part and contact you for payment. Hotchkis's Limited warranty requires that any repaired or replaced product will be returned to the sender excluding the cost of freight. Warranty related inquires should be sent to the following address:

#### HOTCHKIS PERFORMANCE, LLC C/O CUSTOMER SERVICE 8633 Sorensen Avenue SANTA FE SPRINGS, CA 90670

Hotchkis Performance will not accept product returns without the RGA number, receipt and the information described above. C.O.D. or collect shipments will be refused. Once the returns are received at Hotchkis Performance, we will evaluate the products, verify the sales receipt, and investigate the warranty claim. Any repaired or replaced product will be returned to the sender.

# Effective December 1, 2010. This return policy and limited warranty supersedes all previous policy and warranty statements. Policies and warranties are subject to change without notice. Hotchkis Performance is not responsible for printing errors.